TOP MULTI-TECH

Multi-stage automatic submersible pumps



Clean water



Domestic use



Civil use





PERFORMANCE RANGE

- Flow rate up to **120 l/min** (7.2 m³/h)
- Head up to 42 m
- Restart pressure: 1.5 bar

APPLICATION LIMITS

- 5 m maximum immersion depth
- Maximum height between pump and point of use 10 m
- Maximum liquid temperature +40 °C
- Suction down to 22 mm above ground level
- Continuous service \$1

CONSTRUCTION AND SAFETY STANDARDS

Complete with:

- 10 m long power cable
- internal electronic device for pump starting (when tap opened) and stopping (when tap closed)
- threaded connector 11/4" (delivery)
- hose connector Ø 35 mm

EN 60335-1 EN 60034-1 IEC 60335-1 IEC 60034-1 CEI 61-150 **CEI 2-3**



CERTIFICATIONS

Company with management system certified DNV

ISO 9001: QUALITY ISO 14001: ENVIRONMENT





INSTALLATION AND USE

TOP-MULTI-TECH pumps are recommended for pumping clean water and liquids that are not chemically aggressive for the materials from which the pump is made.

Because of their high efficiency and reliability they are suitable for use in applications such as domestic water supply from reservoirs, tanks or relatively deep wells, for drawing rain water from cisterns to water gardens or for use in irrigation systems, etc.

An internal electronic device starts or stops the pump automatically when the tap is opened or closed.

PATENTS - TRADE MARKS - MODELS

- Patent Pending n. VR2014A000217
- Registered Trade Mark n. 0001334477 TOP MULTI®

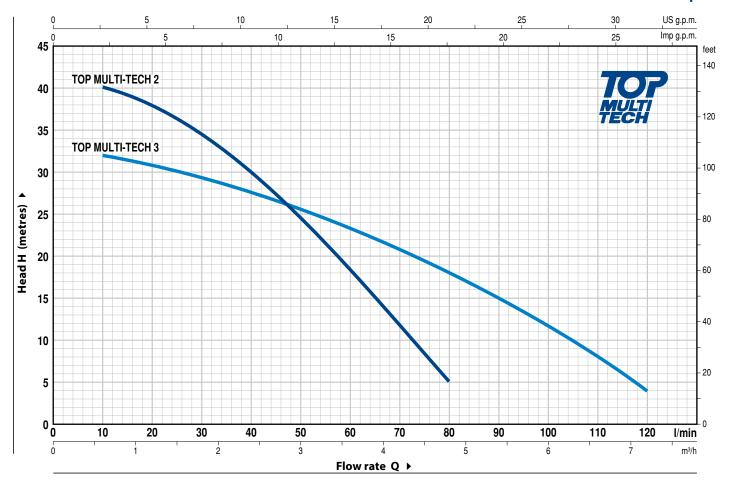
OPTIONS AVAILABLE ON REQUEST

• Other voltages or 60 Hz frequency



CHARACTERISTIC CURVES AND PERFORMANCE DATA

50 Hz n= 2900 rpm



MODEL	POWE	R (P2)	m³/h	0	0.6	1.2	1.8	2.4	3.0	3.6	4.2	4.8	5.4	6.0	6.6	7.2
Single-phase	kW	HP	Q //min	0	10	20	30	40	50	60	70	80	90	100	110	120
TOP MULTI-TECH 2	0.55	0.75	u	42	40	38	34	30	24	18	11.5	5				
TOP MULTI-TECH 3	0.55	0.75	H metres	33	32	31	29.5	28	25.5	23	20.5	18	15	12	8	4

 $\mathbf{Q} = \mathsf{Flow} \; \mathsf{rate} \; \; \mathbf{H} = \mathsf{Total} \; \mathsf{manometric} \; \mathsf{head}$

Tolerance of characteristic curves in compliance with EN ISO 9906 Grade 3B.

TOP MULTI-TECH

POS. COMPONENT **CONSTRUCTION CHARACTERISTICS DELIVERY BODY** Glass fibre reinforced technopolymer **PUMP BODY E** 2 Glass fibre reinforced technopolymer **SUCTION FILTER** 3 **MOTOR SLEEVE** Stainless steel AISI 304 **IMPELLERS** Noryl FE1520PW **DIFFUSERS** Noryl complete with anti-wear ring 5 6 **MOTOR SHAFT** Stainless steel EN 10088-3 - 1.4104 7 **ELECTRONIC DEVICE** TOP MULTI-TECH pumps are fitted with an internal electronic device which starts the pump when the pressure of the system falls below 1.5 bar (eg. when opening a tap) and stops it when the flow falls below 3 litre per minute. It protects the pump: - against dry running; - against starting too frequently; - against blockage: after long periods of pump inactivity the electronic device starts the pump every 48 hours for 10 seconds.

8 TWO MECHANICAL SEALS SEPARATED BY AN OIL CHAMBER

Seal	Shaft	Position		Materials		
Model	Diameter		Stationary ring	Rotational ring	Elastomer	
STA-13R	Ø 13 mm	Motor side	Ceramic	Graphite	NBR	
STA-12R SIC	Ø 12 mm	Pump side	Ceramic	Silicon carbide	NBR	

9 BEARINGS 6202 ZZ - C3 / 6201 ZZ

10 CAPACITOR

Capacitance

(230 V or 240 V) (110 V) 12.5 μF 450 VL 25 μF - 250 VL

11 ELECTRIC MOTOR

TOP MULTI-TECH: single-phase 230 V - 50 Hz with thermal overload protector incorporated into the winding.

- Insulation: class F
- Protection: IP X8

12 POWER CABLE

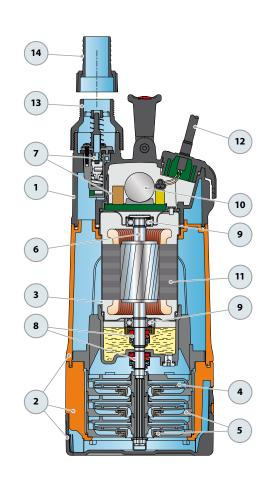
"H07 RN-F" with Schuko plug Standard length 10 metres

13 THREADED CONNECTOR

Threaded connector 11/4"

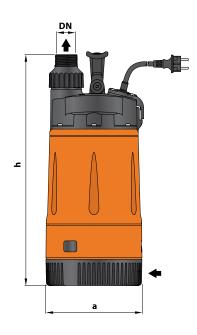
14 HOSE CONNECTOR WITH RING NUT

Ø 35 mm hose connection





DIMENSIONS AND WEIGHT



MODEL	PORT	N. STAGES	DIMEN m	ISIONS m	kg
Single-phase	DN		а	h	
TOP MULTI-TECH 2	11/-//	2	170	420	0.5
TOP MULTI-TECH 3	1¼″	3	178	428	9.5

ABSORPTION

MODEL	VOLTAGE				
Single-phase	230 V	110 V			
TOP MULTI-TECH 2	3.4 A	6.8 A			
TOP MULTI-TECH 3	3.6 A	7.2 A			

PALLETIZATION

MODEL	GROUPAGE	CONTAINER		
Single-phase	n. pumps	n. pumps		
TOP MULTI-TECH 2	60	80		
TOP MULTI-TECH 3	60	80		

Standard installation



